Auto Kerato-Refractometer



FTOPCON Healthcare

Fully automated Easy-to-use Kerato-Refractometer

m

TOPCON



KR-1 Features

Overview



Automated Kerato-Refractometer



Rotary Prism Technology



Full 360° rotating monitor allows operator to maintain distance from patient



Small footprint. **Space Saving**



Patient Friendly



Easy to use

KR-1

The Topcon KR-1 is a modern, automated, easy-to-use kerato-refractometer. Controlled from the color touchscreen and incorporating Topcon's Rotary Prism technology.



Automatic Workflow

Simple Operation

Simply touch the center of the pupil on the touchscreen control panel, and the KR-1 automatically captures right then left eye information. The KR-1 provides an innovative operator experience.



Touch the pupil image on the screen for auto-alignment



Automatic capture and R/L movement

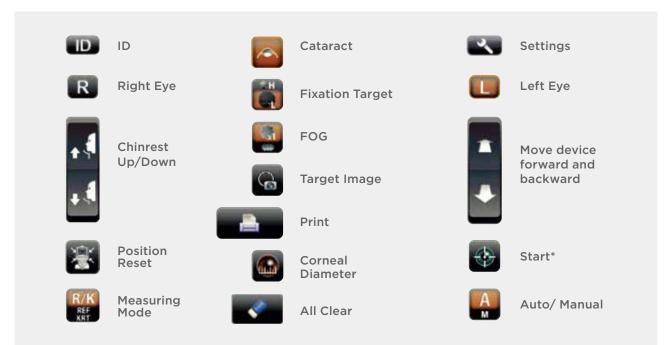


Data displayed with option to transfer and/or print

KR-1 Features

Easy-to-Use Color Touchscreen Control Panel

All operating procedures can be performed with the touchscreen control panel. The optimized user interface provides an intuitive operator experience. The KR-1 rapidly captures data from the right eye before moving automatically to capture the left eye. An easy-to-use manual capture option is also available, featuring manual focus coupled with auto-alignment.



*Pressing the 'Start' button results in immediate data capture, which may be necessary for less cooperative patients, or patients with significant corneal disease, that can make auto-alignment and focusing difficult.



Flexible and Space Saving Layout

The control panel can be rotated in any direction. The compact device enables the operator to support the patient easily during measurement, even if the patient's eyelid needs to be lifted. These unique aspects will contribute to space saving and flexible layout in your eye examination room.



Operation from the front (Seating)



Operation from the front (Standing)



KR:

Operation from the side



Operation from the patient's side

Compact Ergonomic Design

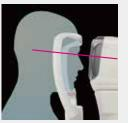
The KR-1's ergonomic design provides a more comfortable position for the patient with an inclined optical head (5°). The compact instrument enables easier access for patients.

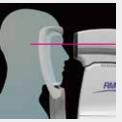
Peripheral KRT

The KR-1 allows the operator to capture 8 peripheral corneal curvature measurements in addition to the central data.

Topcon's Rotary Prism Measuring System

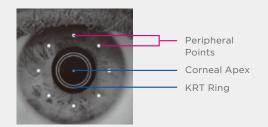
With Topcon's Rotary Prism Technology, the KR-1 provides stable measurement. The unique, eccentric rotation of the measurement ring, is designed to reduce the artifact from the fundus.

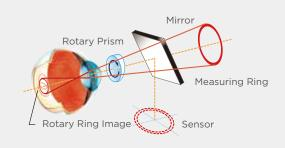




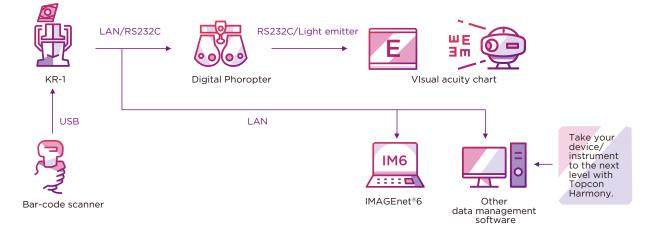
KR-1

Conventional model





System Chart



*Please contact Topcon subsidiaries in your region for the detailed system configurations.

Refractive Power Measurement	Spherical refractive power: -25D to +22D (0.12D/0.25D steps)*
	Cylindrical refractive power: OD to \pm 10D (0.12D/0.25D steps)*
	Astigmatic axis angle: 0° to 180° (1°/ 5°steps)
	- Minimal measurable pupil diameter: φ 2 mm
Corneal Curvature Measurement	Corneal curvature radius: 5.00mm to 10.00 mm (0.01mm step)
	Corneal refractive power: 67.50D to 33.75D (0.12D/0.25D steps) (keratometric corneal refractive index = 1.3375)
	Corneal astigmatic axis angle: 0° to 180°(1°/ 5° steps)
	Corneal astigmatic refractive power: 0D to ±10D (0.12D/0.25D steps)
PD Measurement Range	20mm to 85mm (1mm step)
Data Transport Terminal	USB (Import), RS-232C (Export), LAN (Export)
Dimensions	286-326mm (W) × 445-526mm (D) × 466-615 mm (H)
Weight	19kg
Power Supply	100-240V AC, 50-60Hz, 75VA

* -25D \leq spherical refractive power + cylindrical refractive power and spherical refractive power + cylindrical refractive power \leq +22D

IMPORTANT In order to obtain the best results with this instrument, please be sure to review all user instructions prior to operation ot all products, services, or offers are available in all markets. Contact your local distributor for country-specific information and availability

TOPCON INSTRUMENTS (MALAYSIA) SDN. BHD.

(Regional Office for Topcon Healthcare Southeast Asia) Unit 2, 4, Jalan Pensyarah U1/28,Hicom-glenmarie Industrial Park, 40150 Shah Alam, Selangor, MALAYSIA Phone: +603-766 16260 Fax: +603-766 16261 Email: mys_tim_marketing_sm@topcon.com www.topconhealthcare.my

TOPCON SINGAPORE MEDICAL PTE. LTD. IOG Pasir Panjang Road, #02-18, Interlocal Centre, SINGAPORE 118523 Phone: +65-68720606 Fax:+65-67736150 E-mail: med.sales.sg@topcon.com www.topconhealthcare.sg

TOPCON INSTRUMENTS (THAILAND) CO., LTD.

77/162 Sinsathorn Tower, 37th Floor, Krungthonburi Rd., Klongtonsai, Klongsam, Bangkok 10600, THAILAND Phone : +66-02-440-1152 Fax : +66-02-440-1158 Email : tha_medical@topcon.com www.eyecare.topcon.co.th

MEHRA EYETECH PRIVATE LIMITED

*ICHIKA ETEIECH PRIVATE LIMITED 801 B Wing, Lotus Corporate Park, Graham Firth Steel Compound Goregaon (East) Mumbai 400063 Maharashtra, INDIA Phone: +91-22-61285455 E-mail: sales@mehraeyetech.in www.topconhealthcare.in

TOPCON (BEIJING) MEDICAL TECHNOLOGY CO., LTD.

Room 2808, Tower C, JinChangAn Building, No.82, Middle Section of East 4th Ring Road, Chaoyang District, Beijing 100124, P.R. CHINA Phone: +86-10-8794-5176 E-mail: cn_marketing@topcon.com www.topcon-china.net/

TOPCON KOREA MEDICAL CO., LTD. 2F YK Building, 205, Dogok-ro, Gangnam-gu, Seoul, Republic of Korea Phone:+82-2-6959-7947 E-mail:tkm@topcon.com www.topconhealthcare.kr/

ISO 14001 JACO ABONT . ALTHING

TOPCON CORPORATION

75-1 Hasunuma-cho, Itabashi-ku, Tokyo 174-8580, JAPAN. Phone: +81-(0)3-3558-2522/2502 Fax: +81-(0)3-3965-6898 www.topconhealthcare.jp

